# **Product Flyer**



MB86680B

ATM Switch Element (SRE)

December 96

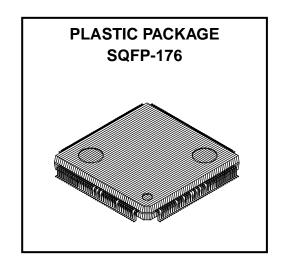
Version 2.05

FML/NPD/SRE/FL/1203

The Fujitsu MB86680B is a Self-Routing switch Element for use in ATM switch fabrics.

The device is organized as a 4 x 4 switch with separate input and output ports running at 155Mbps for matrix expansion. The switch element has non-blocking inputs with a 75 cell buffer per output port. Multiple devices can be used to build larger switch fabrics.

The device is suited to applications in a variety of customer premises equipment such as ATM hubs and network access controllers.



#### **FEATURES**

- Highly integrated 4x4 structure
- · Active matrix expansion ports for row and column interconnect
- Selectable high and low priority output queues
- Output port buffer capacity of 75 cells, which can be divided into a 50 cell low priority queue and a 25 cell high priority queue
- Multicast support
- Selective cell discard based on CLP bit and selectable queue level
- Selectable Forward Explicit Congestion Notification (FECN) function
- Flexible tag processing to allow a variety of switch fabric architectures to be realized
- All input / output ports operate at up to 20MHz using an 8-bit data format
- · Separate input clock signals for each interface
- Separate cell synchronization signals for each port
- JTAG pins compliant to IEEE1149.1 are provided
- Fabricated in 0.8 micron CMOS technology with CMOS/TTL compatible I/O and single +5V power supply



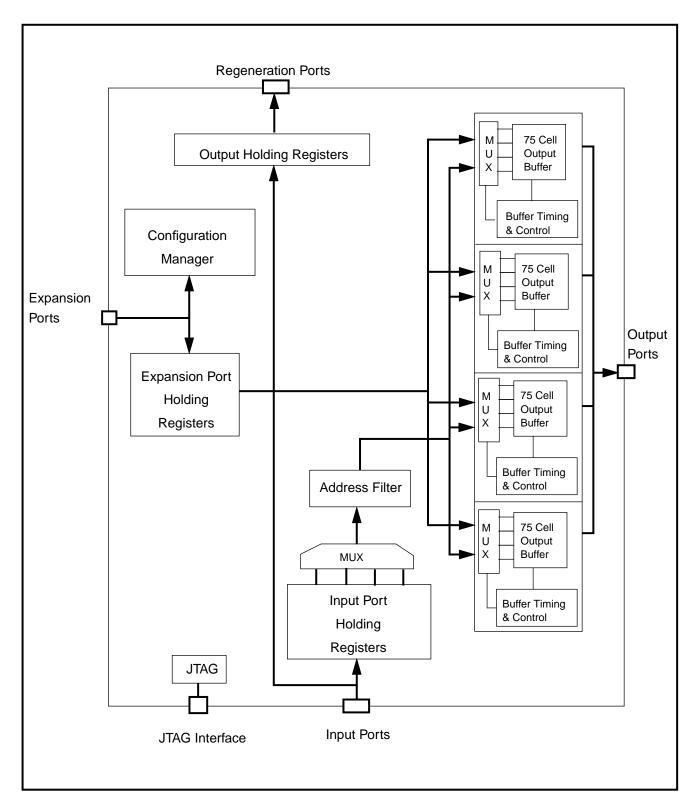


Fig. 1 - MB86680B Block Diagram



### MB86680B ATM Switch Element (SRE)

#### General

The SRE is offered as a basic building block suitable for the construction of a variety of ATM switch fabrics. The SRE provides an aggregate 75 cell storage capacity per port. A flexible output queue configuration permits the allocation of a separate 25 cell High priority queue per port suitable for CBR traffic. On chip Explicit Forward Congestion Indication (EFCI) mechanisms permit early indication of congestion within the switch fabric.

The pin assignment on the SRE minimises the interconnect and real estate required for larger switch configurations.

#### **Traffic Routing**

Flexible variations of a 3 byte routing tag appended to the 53 byte ATM cell permit the SRE to carry out Point to Point and Point to Multi-Point (Multicast) connections. Variants of the 3 byte routing tag permit the cell to be marked as a High priority cell or as a Low priority cell subject to selective cell discard.

The selective cell discard feature allows traffic congestion within the switch fabric to be alleviated by carrying out the selective discard of Low priority cells.

The format of the SRE's routing tag permits larger switch fabrics to be constructed without the need for further address translation being required.

#### **EFCI** operation

Traffic congestion within individual switch elements may be signalled by the selective marking of the Congestion Indication (CI) bit in the ATM cell's Payload Type (PT) field.

#### **JTAG**

The SRE provides boundary scan test circuitry fully compliant with IEEE 1149.1 (JTAG). The SRE's JTAG circuitry permits easier board level testing to be carried out by allowing the signal pins on the device to form a serial scan chain around the device. JTAG test modes are controlled by accessing an internal test access port controller, which is in turn controlled by the 4 provided test access ports.



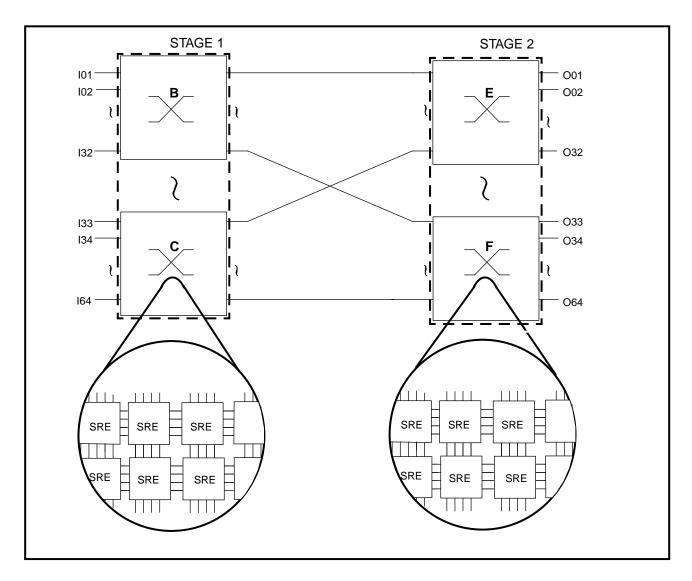


Fig. 2 - Example of a large switch configuration

## MB86680B ATM Switch Element (SRE)



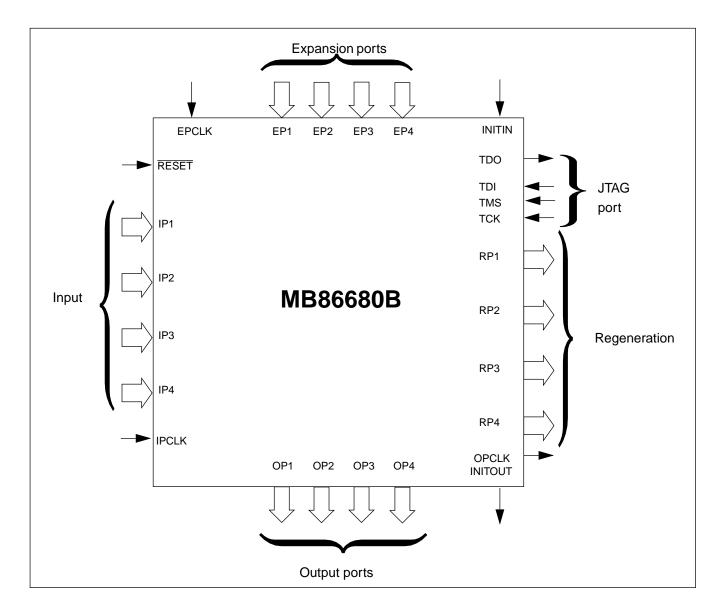


Fig. 3 - MB86680B I/O Block Diagram

This device contains circuitry to protect the inputs against damage due to high static voltages or electric fields. However, it is advised that normal precautions be taken to avoid application of any voltage higher than maximum rated voltages to this high impedance circuit.



## **Worldwide Headquarters**

Japan Fujitsu Limited

Tel: +81 44 754 3753 1015 Kamiodanaka Fax: +81 44 754 3332 Nakaharaku

Kawasaki 211 Japan

http://www.fujitsu.co.jp/

Tel: +1 408 922 9000

Fax: +1 408 922 9179

USA Euro

Fujitsu Microelectronics Inc

3545 North First Street San Jose CA 95134-1804

USA

*Tel:* +1 800 866 8608 Customer Response Center *Fax:* +1 408 922 9179 Mon-Fri: 7am-5pm (PST)

http://www.fujitsumicro.com/

Asia Fujitsu Microelectronics Asia PTE Limited

Tel: +65 336 1600 No. 51 Bras Basah Road Fax: +65 336 1609 Plaza by the Park

#06-04/07 Singapore 0718

http://www.fsl.com.sg/

Europe

Tel: +49 6103 6900 Fujitsu Mikroelektronik GmbH

Fax: +49 6103 690122 Am Siebenstein 6-10

D-63303 Dreieich-Buchschlag

Germany

http://www.fujitsu-ede.com/

This document is proprietary to Fujitsu. No part of this document may be copied or reproduced in any form or by any means, or disclosed or transferred to any third party without written prior consent of Fujitsu.

The information contained in this document has been carefully checked and is believed to be reliable. However, Fujitsu assumes no responsibility for inaccuracies.

The information contained in this document does not convey any title or licence under the copyright, patent rights or trade marks claimed and owned by Fujitsu or its licensors.

Fujitsu reserves the right to change specifications without notice.

Copyright © 1996 Fujitsu Microelectronics Limited, Manchester. All rights reserved.

FML/NPD/SRE/FL/1203 - 2.05